31.03.2024 - CHF

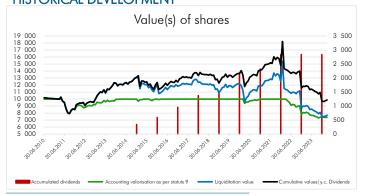
Material for marketing purposes

#### **SPECIFICITY**

ONE CREATION is an impact investment company under Swiss law, governed by articles 828 to 926 of the Swiss Code of Obligations (Title twenty-ninth: Cooperative society). It develops an entrepreneurial activity, which consolidates in a diversified solution investments in a global, multi-sector, multi-asset exposure (listed companies, private equity, infrastructure), in the field of environmental technologies. It reinforces social, governance, environmental, economic, asset and return values. And represents a specific risk/return diversification "instrument" dedicated to the investment community.

ONE CREATION is a medium to long-term investment. The company dialogues with and/or accompanies companies in the achievement of their statutory and impact objectives and builds sustainable infrastructures. ONE CREATION is an assertive response to the achievement of the objectives of the Paris Agreement | COP21. 90% of a profit made in a business year is redistributed to the partners. Its partners are private investors, pension funds, family offices, employers' organisations, commercial companies, NGOs, public authorities and others.

#### HISTORICAL DEVELOPMENT



#### TOP 10 LISTED POSITIONS Market value

COMPAGNIE DE SAINT-GOBAIN	Ecological materials	4,06%
DYNACOR GROUP	Ecological materials	2,72%
KYOCERA	Renewable energies	2,38%
WATTS WATER TECHNOLGIES 'A'	Water management	2,11%
APPLIED MATERIALS	Renewable energies	2,07%
SCHNEIDER ELECTRIC	Energy efficiency	1,89%
CSX	Sustainable mobility	1,80%
BADGER METER	Water management	1,76%
SGS	Energy efficiency	1,74%
JOHNSON CONTROLS INTERNATIONAL	Ecological materials	1,73%

#### SPECIAL SITUATION Market value

ASTROCAST SA	Technological innovations	0,14%

#### TOP 5 UNLISTED POSITIONS Accouting value

WOODOO	Ecological materials	6,07%
LE DRIVE TOUT NU	Sustainable food and agriculture	4,18%
DAPHNE TECHNOLOGIE SA	Sustainable mobility	4,16%
PONZIO SOLAR FACILITIES	Renewable energies	3,12%
STERILLIX SA	Waste management	2.00%

#### **INFRASTRUCTURES**

COMMERCIAL BUILDING   VD	Photovoltaic plant	0,82%
COMMERCIAL BUILDING   FR	Photovoltaic plant	4,45%



#### **INVESTMENT GOALS**

The Cooperative takes positions in listed and unlisted companies and in infrastructure, engaged in sectors that promote development and economic growth with a positive impact on the environment.

The following economic sectors are considered:

- Renewable energies
- Energy efficiency
- Sustainable mobility
- Ecological materials
- Waste management
- Water management
- Technological innovations
- Sustainable food and agriculture

#### **FUNDS FEATURES**

Direction	CONINCO Explorers in finance SA
Custodian Bank	Pictet & Cie (Europe) S.A., Geneva
Auditors	PricewaterhouseCoopers SA, Pully
Cooperative Type	Open
Domicile	Vevey, Switzerland
Inception Date	23 June 2010
Currency	CHF
End of Fiscal Year	31.12
Subscription of shares	Daily
Redemption	31.12 / Six months notice
Distribution	Dividend acquired at 31.12
Management Fees	max 2.3%
ISIN	CH0211420010
Min. Investment	CHF 10'000
Federal stamp	1% (on investment)
Current issuing commission	2% (on investment)

#### FINANCIAL DATA

Estimated accounting value of one share	CHF	7 391,54
Result before tax per share	CHF	N/A
Result per share after tax	CHF	N/A
Estimated liquidation value of one share	CHF	7 695,44
Existing reserve fund	CHF	684 087,42
Share capital	CHF	19 220 000,00
2014-2021 Dividends	CHF	2 841,50

31.03.2024 - CHF

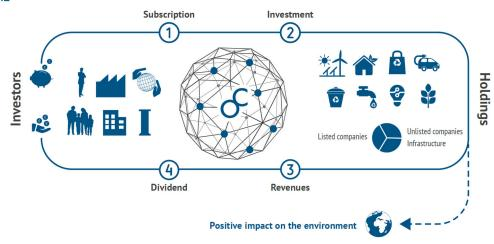
Material for marketing purposes

# ONE CREATION & Corporation Impact finance

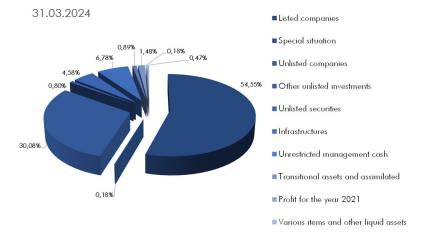
#### END OF MONTH ESTIMATION PER SHARE

Values	January	February	March	April	May	June	July	August	September	October	November	December
2010	•	•		*	-	10 000,00	10 000,00	10 000,00	10 000,00	10 000,00	10 000,00	10 000,00
2011	10 000,00	10 000,00	9 983,37	10 000,00	9 697,00	9 525,81	8 611,89	8 021,36	7 932,12	8 401,50	8 593,71	8 497,00
2012	8 936,02	9 107,36	9 114,91	9 047,96	8 770,65	8 817,35	8 930,90	9 056,19	9 064,11	9 032,25	9 235,29	9 201,20
2013	9 565,00	9 487,33	9 456,89	9 491,34	9 789,00	9 615,89	9 818,06	9 675,04	9 704,27	9 751,86	9 718,74	9 980,46
2014	9 960,31	10 000,00	10 000,00	10 000,00	10 000,00	10 000,00	10 000,00	10 000,00	10 000,00	10 000,00	10 000,00	10 000,00
2015	9 702,19	9 912,96	9 908,21	10 000,00	10 000,00	10 000,00	10 000,00	9 891,15	9 764,08	9 924,92	10 000,00	10 000,00
2016	9 909,54	9 965,01	10 000,00	10 000,00	10 000,00	10 000,00	10 000,00	10 000,00	10 000,00	10 000,00	10 000,00	10 000,00
2017	10 000,00	10 000,00	10 000,00	10 000,00	10 000,00	10 000,00	10 000,00	10 000,00	10 000,00	10 000,00	10 000,00	10 000,00
2018	10 000,00	10 000,00	10 000,00	10 000,00	10 000,00	10 000,00	10 000,00	10 000,00	10 000,00	10 000,00	10 000,00	10 000,00
2019	10 000,00	10 000,00	10 000,00	10 000,00	10 000,00	10 000,00	10 000,00	10 000,00	10 000,00	10 000,00	10 000,00	10 000,00
2020	10 000,00	10 000,00	9 387,41	9 575,97	9 572,21	9 751,37	9 763,26	9 805,76	9 880,44	9 800,97	9 926,93	10 000,00
2021	10 000,00	10 000,00	10 000,00	10 000,00	10 000,00	10 000,00	10 000,00	10 000,00	10 000,00	10 000,00	10 000,00	10 000,00
2022	10 000,00	10 000,00	10 000,00	9 744,72	9 573,75	9 116,71	9 226,33	9 185,40	8 866,42	8 978,97	9 054,15	7 819,24
2023	8 095,17	8 008,21	8 111,40	8 030,79	7 746,11	7 683,68	7 654,57	7 531,86	7 468,23	7 289,00	7 398,30	7 425,00
2024	7 406,61	7 382,83	7 391,54									

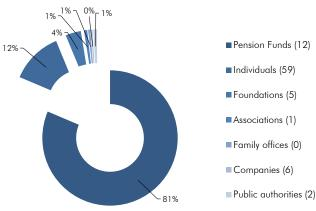
#### STRUCTURAL SCHEME



#### ALLOCATION OF SHARE CAPITAL



#### SHARE CAPITAL PER ASSOCIATES



#### \* Of which 2 from public authorities (Cities)

#### ABOUT CONINCO Explorers in finance SA

In addition to advising institutional investors, CONINCO Explorers in finance SA has 33 years' experience in asset management and valuation and 20 years' experience in sustainable investment.

The company is regulated by the FINMA, the federal authority for financial markets' supervision since 2012, as a collective asset manager within the meaning of LEFin, and is also a signatory of the Principles for Responsible Investment (PRI). It is fully committed to sustainable development for its investment solutions.

#### CONTACT/DIRECTION

#### CONINCO Explorers in finance SA

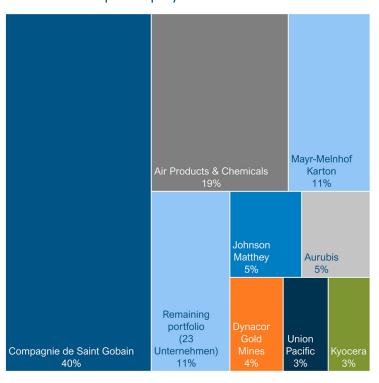
Quai Perdonnet 5, CH-1800 Vevey T +41 (0)21 925 00 33 coninco@coninco.ch | www.coninco.ch

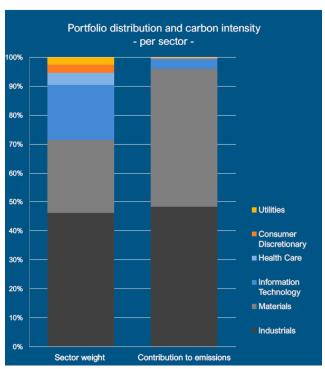
31.03.2024 - CHF

Material for marketing purposes

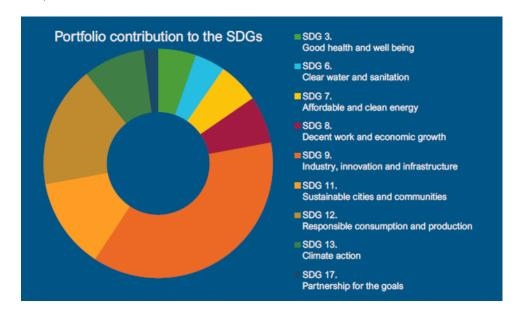


#### GHG emissions - per company





#### Sustainable Development Goals - SDGs



#### Restrictions



31.03.2024 - CHF Material for marketing purposes



#### **DISCLAIMER**

The Articles of Association, the latest annual report and key information documents for investors can be obtained free of charge from the Management or on the website www.onecreation.org.

The information and opinions contained in this publication are presented by ONE CREATION Coopérative, at the time of printing, and are subject to change without notice and without liability. This document is distributed for information purposes only and does not constitute an offer or an invitation by or on behalf of ONE CREATION Coopérative to make investments. The services and/or products referred to in this document may not be intended for all recipients and may not be available in all countries. Clients of ONE CREATION Coopérative are invited to contact ONE CREATION Coopérative for information on the services and/or products available in the country concerned.

This publication has been prepared without taking into account the objectives, financial situation or needs of any particular investor. Before entering into any transaction, investors should consider whether it is suitable for their own personal circumstances and objectives. Nothing in this document constitutes investment, legal, accounting or tax advice or a representation that any investment or strategy is suitable or appropriate to an investor's particular circumstances or a personal recommendation to any particular investor.

ONE CREATION Cooperative recommends that all investors independently assess, with the assistance of a professional adviser, the specific financial risks and the legal, regulatory, tax, accounting and credit consequences incurred. Past performance is not a reliable indicator of future results. This publication may only be distributed in Switzerland or in countries where such distribution is permitted by law. This information is not intended for persons in any jurisdiction where, by reason of their nationality or residence or for any other reason, such publications are prohibited.